## MAP GRANT: THE STUDENT PERSPECTIVE

#### THERESA BASHIRI-REMETIO

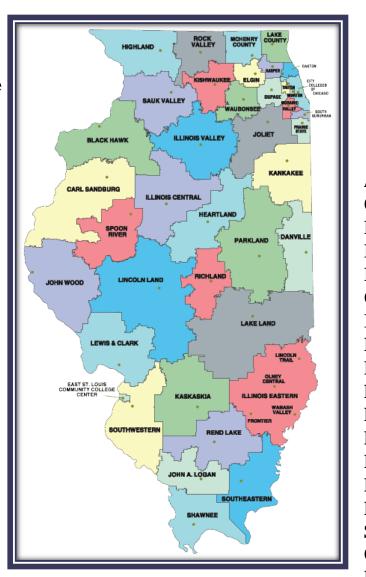
INDEPENDENT STUDENT REPRESENTATIVE

## How was information gathered?

- Survey
  - Financial Aid Directors

- Roundtable Discussions
  - Illinois Board of Higher Education SAC
  - Illinois Community College Board SAC

Blackhawk Community College
Danville Area Community College
Harper College
Heartland Community College
Illinois Valley Community College
Joliet Junior College
Kaskaskia College
Lincoln Land Community College
Oakton Community College
Triton College
Waubonsee Community College



**Aurora University Chicago State University DeVry University Elmhurst College** Eureka College **Greenville Christian College** Illinois State University Lakeview College of Nursing Loyola University Chicago **Methodist College** Midstate College Millikin University Northeastern Illinois University Northwestern University **Prairie State College** Southern Illinois University Carbondale University of Illinois, Chicago Western Illinois University

The Survey Participants

## **Survey Demographics**

#### **School Type**

2 Year Institution/Community College	45	63%
Public University	13	18%
Private University	12	17%
Proprietary School	1	1%
Other	1	1%

#### **Enrollment Status**

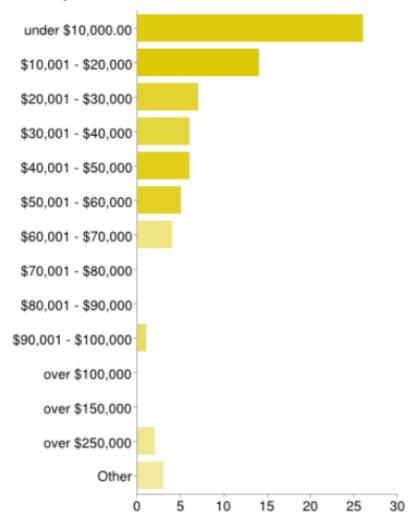
Full time (12 or more credit hours)	58	78%
Part Time (6-11 credit hours)	13	18%
Less than Part Time (less than 6 credit hours)	1	1%
Other	2	3%

#### **Educational Attainment**

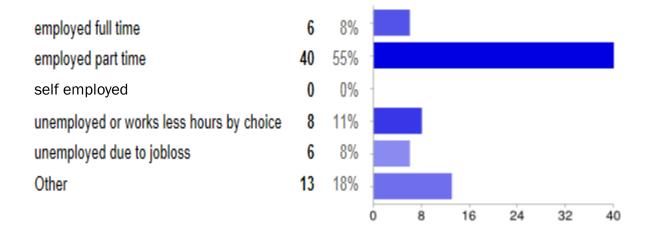
High School/GED	12	16%
Some College	47	64%
Associate's Degree	11	15%

Nearly 60% of those who took the survey were independent students...

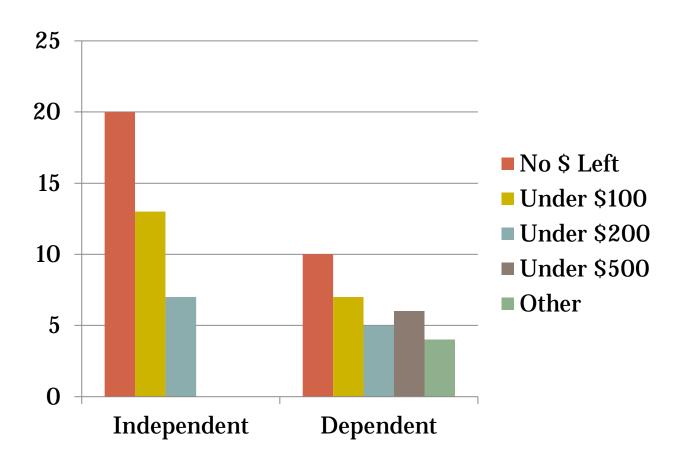
#### What is your annual total household income bracket?



# Employment Status



# When asked: After all your financial obligations have been satisfied, how much do you have leftover on a monthly basis?



# More about the participants:

- First generation college attendees
- Parents/Family
  - Families with small children
  - "dependents" supporting parents
- Work
- Retirees
- Medical Expenses

### **Student Concerns**

- My wages have not kept up with the cost of living. The daily financial struggle.
- I hope going to school will give me the updated skills I need to get a job where I can obtain health insurance.
- "I fear my determination will mean nothing..."
- Affordability
- Starting and continuing to completion

## What did the students have to say?

- Nearly 74% believed that those receiving grants should be, at bare minimum, required to get a passing grade.
- Without the grant, all independent students and many dependent students said they would not have been able to afford to attend college.
- Those that rely on the MAP grant with that it came with some certainty.

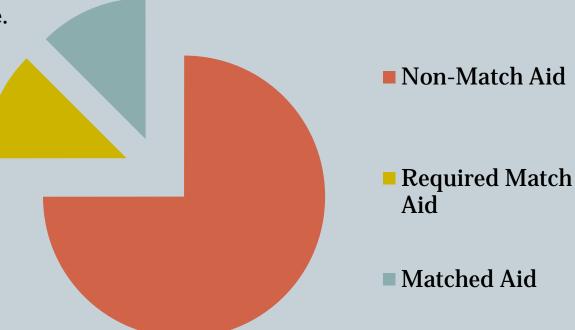
#### Roundtable Discussions

- Partnering with schools utilizing matching funds
  - For schools who can't afford to match or those who opt out, incentivize MAP dollars with high completion rate "challenges"
- Mate Pell dollars with MAP dollars to create "total aid" package
- Create system of reserves to ensure that those receiving MAP will continue to do so
- Create different first time MAP point to July

## **IBHE-SAC Matching Funds**

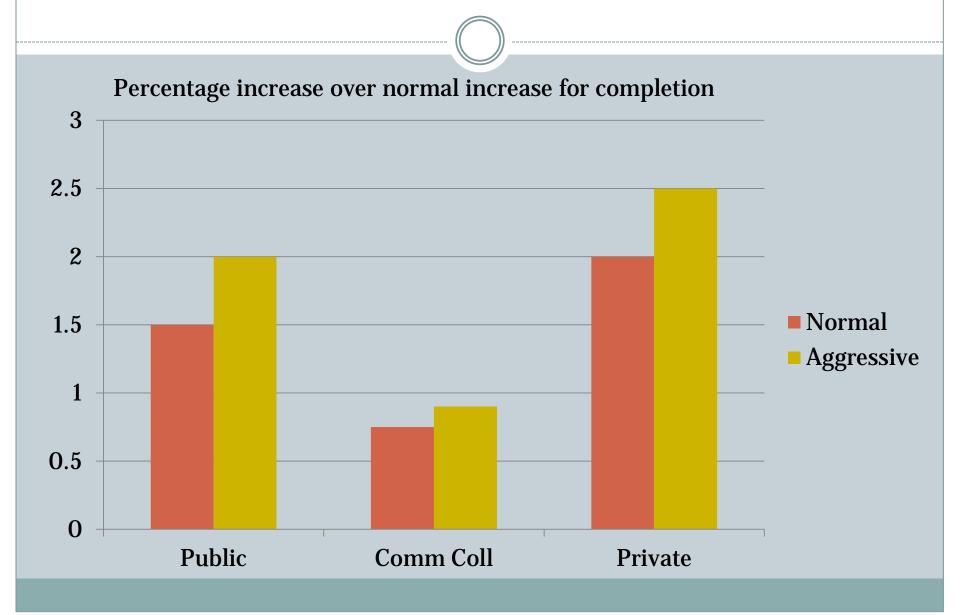
 Aid grows by leveraging Partner Institutions

 Institutions may opt out by utilizing performance. 10 Million in Aid



Hypothetical!!!

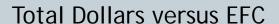
### **IBHE-SAC Performance**



## **Proposal Components:**

- Separate "Bucket" of Funds for Freshman
- July opening for new Freshmen applications
  - Why so late?
    - × Aid Packets are already organized so the MAP would be a pleasant "surprise"
    - Helps weed out students who may be unmotivated

## **IBHE-SAC Pell Topper**





**Estimated Family Contribution** 

#### **Pros & Cons**

#### • Pros:

- More students will receive aid
- Help reduce student debt
- Does not waste scarce state funds
- Accountability
- Incentivize students to work harder

#### Cons

- Some students will not be able to receive aid
- Can potentially hurt four year institutions in the short-run due to the restrictions

# Thank You!